Part 7

QUESTION 601

WAN data link encapsulation types include which of the following? Choose two

A. T1

B. Frame Relay

C. DSL

D. PPP

E. ISDN

Answer: B, D

Frame relay and PPP is used with WAN encapsulation.

Frame Relay most closely compares to the OSI data link layer (Layer 2). If you remember that the word "frame" describes the data link layer protocol data unit (PDU), it will be easy to remember that Frame Relay relates to OSI Layer 2. Like other data-link protocols, Frame Relay can be used to deliver packets (Layer 3 PDUs) between routers.

QUESTION 602

What is the purpose of Inverse ARP?

- A. To ma a known IP address to a MAC address
- B. To map a known DLCI to a MAC address
- C. To ma a known MAC address to an IP address
- D. To ma a known DLCI address to a IP address
- E. To ma a known IP address to a SPID address
- F. To ma a known SPID address to a MAC address

Answer: D

Just as ARP resolves IP addresses to MAC addresses, Inverse ARP maps a known DLCI to an IP address.

Note: Do not mix up inverse ARP and reverse ARP. There is a Reverse ARP (RARP) for host machines that don't know their IP address. RARP enables them to request their IP address from the gateway's ARP cache.

QUESTION 603

Which WAN protocol is used for out-of-band signaling?

A. NCP

B. HDLC

C. LAPB

D. LAPD

Answer: D

Explanation:

The D channel remains up all the time so that new signaling messages can be sent and received. Because the signals are sent outside the channel used for data, this is calles outof-band signaling. LAPD protocol manages D channel.

Reference: Cisco CCNA ICND 640-811 p.330

QUESTION 604

Which ISDN device converts the four-wire BRI signals from an S/T interface into the two-wire signals of a U interface?

A. TE1

B. NT-2

C. TA

D. TE2

E. NT-1

Answer: E

Explanation:

When using a router BRI card with an S/T reference point, the router must be cabled to an external NT1, which in turn is plugged into the line from the telco (the U interface) Reference: Cisco CCNA ICND p.331

QUESTION 605

Which statements are true regarding ISDN channels? Select three

- A. Each B channel can transmit up to 64 kbps
- B. The ISDN B channel carries voice or data
- C. the ISDN B channel transmits control information.
- D. The D channel transmission rate varies depending on the service used.
- E. HDLC or PPP can be used to encapsulate D channel information.

Answer: A, B, C

QUESTION 606

You work as a network engineer at Certkiller .com. Certkiller users have noticed extremely slow network performance, intermittent connectivity, and loss of connection. After entering the show interfaces command, you notice that the Ethernet interface is configured as 100 Mbps full-duplex and that there is evidence of late collisions.

What could be the cause of this problem?

- A. duplex mismatch
- B. a routing loop
- C. trunking mode mismatch
- D. improperly configured root bridge
- E. improperly configured static VLAN

Answer: A

This environment will produce collisions, so the Ethernet interface should be configured to use half duplex

QUESTION 607

Exhibit

PPP configuration: authentication: chap chap password: Certkiller



You work as a network administrator at Certkiller .com. You attempt to telnet from the console port on Router Certkiller 1 to 192.1.2.65. The Telnet connection is unsuccessful.

However, a ping to 192.1.2.65 is successful.

What could cause this problem? Select two.

- A. PPP authentication configuration problem
- B. IP address/subnet mask configuration error
- C. access control list filtering
- D. defective serial cable
- E. no clock rate on interface s0 on Certkiller 2
- F. missing VTY password

Answer: C, F

Explanation:

Since a ping to 192.1.2.65 is successful we can eliminate IP configuration been incorrect, however a telnet session is not successful that's because the vty password is not set or missing.

To be able to telnet to the router you need the set the telnet with line vty 0.4 command.

Also C is correct because an access list is emplaced on the router.

QUESTION 608

Which command displays EIGRP-related router activities as they occur?

- A. Certkiller # show ip route *
- B. Certkiller # debug eigrp route
- C. Certkiller # debug ip eigrp
- D. Certkiller # debug ip protocols eigrp
- E. Certkiller # show ip route eigrp

Answer: C

The debug ip eigrp command helps you analyze the packets that are sent and received on

interface. Because the debug ip eigrp command generates a substantial amount of output, only use it when traffic on the network is light. **Examples**

The following is sample output from the debug ip eigrp command:

Certkiller # debug ip eigrp

IP-EIGRP: Processing incoming UPDATE packet

IP-EIGRP: Ext 192.168.3.0 255.255.255.0 M 386560 - 256000 130560 SM 360960 -

256000 104960

IP-EIGRP: Ext 192.168.0.0 255.255.255.0 M 386560 - 256000 130560 SM 360960 -

256000 104960

IP-EIGRP: Ext 192.168.3.0 255.255.255.0 M 386560 - 256000 130560 SM 360960 -

256000 104960

IP-EIGRP: 172.69.43.0 255.255.255.0, - do advertise out Ethernet0/1

IP-EIGRP: Ext 172.69.43.0 255.255.255.0 metric 371200 - 256000 115200

IP-EIGRP: 192.135.246.0 255.255.255.0, - do advertise out Ethernet0/1

IP-EIGRP: Ext 192.135.246.0 255.255.255.0 metric 46310656 - 45714176 596480

IP-EIGRP: 172.69.40.0 255.255.255.0, - do advertise out Ethernet0/1

IP-EIGRP: Ext 172.69.40.0 255.255.255.0 metric 2272256 - 1657856 614400

IP-EIGRP: 192.135.245.0 255.255.255.0, - do advertise out Ethernet0/1

IP-EIGRP: Ext 192.135.245.0 255.255.255.0 metric 40622080 - 40000000 622080

IP-EIGRP: 192.135.244.0 255.255.255.0, - do advertise out Ethernet0/1

QUESTION 609

You work as a network engineer at Certkiller .com. Certkiller .com is redesigning the network that connects its three locations. You are give the 192.168.9.1 addressing to be used for the entire network. After the subnetting the address, you are ready to assign the addresses. You place to configure ip subnet-zero and use RIP v2 as the routing protocol. Now you must address the network and at the same time conserve unused addresses for future growth. You are required to place the host addresses to the correct interface. On of the routers is partially configured. You can view the configuration by placing the mouse over the router. Not all host addresses will be used.

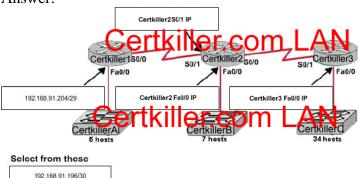
Drag and Drop



Select from these

192.168.91.196/30
192.168.91.197/30
192.168.91.204/29
192.168.91.213/28
192.168.91.152/26
192.168.91.255/27

Answer:



192.168.91.255/27

Explanation:

Reason for not selecting the other choices in drag and drop

192.168.91.196/30 = Network ID cannot be assigned to an interface

192.168.91.255/27 = Not a valid IP address as SNM = 255.255.255.224 (last octet >224)

QUESTION 610

When a new trunk link is configured on an IOS based switch, which VLANs are allowed over the link?

A. By default. all defined VLANs are allowed on the trunk by default.

B. Each VLAN, or VLAN range, that is specified with the switchport mode command.

- C. Each VLAN, or VLAN range, that is specified with the vtp domain command.
- D. Each VLAN, or VLAN range, that is specified with the vlan database command.

Answer: A

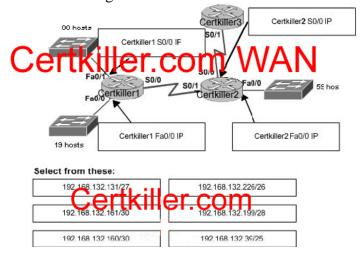
Explanation:

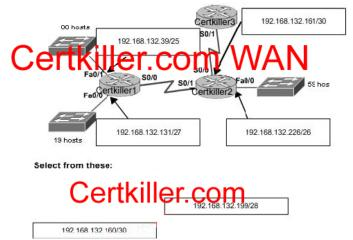
By default a trunk link carries all the VLANs that exist on the switch. This is because all VLANs are active on a trunk link; and as long as the VLAN is in the switch's local database, traffic for that VLAN is carried across the trunks. You can elect to selectively remove and add VLANs from a trunk link.

QUESTION 611

Certkiller has three locations and has plans to redesign the network accordingly. The networking team received 192.168.132.0 to use as the addressing for entire network from the administrator. After subnetting the address, the team is ready to assign the address.

The administrator plans to configure ip subnet-zero and use RIP v2 as the routing protocol. As a member of the networking team, you must address the network and at the same time converse unused addresses for future growth.





QUESTION 612

In network that support VLSM, which network mask should be used for point-topoint WAN links in order to reduce waste of IP addresses?

A. /24

B./30

C. /27

D. /26

E. /32

Answer: B

Explanation:

A 30-bit mask is used to create subnets with two valid host addresses. This is the exact number needed for a point-to-point connection.

QUESTION 613

Exhibit, Network Topology



Exhibit, Certkiller 1 configuration

Gatewar of last resort is 0.0.0.0 to network 0.0.0.0 200.1.1.192/26 is directly connected, Loopback0 C 200.1.1.128/30 is directly connected, Serial0 D 200.1.1.64/26 [90/2195456] via 200.1.1.130, 00:02:15, Serial0 D 200.1.1.0/24 is a summary, 00:00:41, Null0 C 200.1.1.0/26 is directly connected, Ethernet0 200.1.2.0/30 is subnetted, 1 subnets C 200.1.2.4 is directly connected, Serial1 S* 0.0.0.0/0 is directly connected, Serial1 Certkiller!#

You work as a network technician at Certkiller .com. Study the information displayed in the exhibits. Based on the output of the Certkiller 1#show ip route command and the information displayed in the network topology exhibit, which of the following is a potential routing problem?

- A. The use of summarization for discontiguous networks
- B. the use of CIDR with a routing protocol that does not support it
- C. the use of VLSM with a routing protocol that does not support it
- D. The use of the no auto-summary command with a protocol that does not support summarization
- E. the use of the ip route 0.0.0.0 0.0.0.0 command with a routing protocol that does not support it

Answer: A





Exhibit, Configuration



You work as network technician at Certkiller .com. The Certkiller .com Frame Relay network in the exhibit is not functioning OK.
What is the cause of the problem?

- A. The Certkiller 1 router has the wrong LMI type configured.
- B. Inverse ARP is providing the wrong PVC information to the Certkiller 1.
- C. The S3 interface of the Certkiller 2 router has been configured with the

frame-relay encapsulation ietf command.

D. The frame-relay map statement in the Certkiller 3 router for the PVC to Certkiller 2 is not correct.

E. The IP address on the serial interface of the Certkiller 3 router is configured incorrectly.

Answer: D

QUESTION 615

Exhibit:



Refer to the exhibit. The network administrator wants to prevent computers on the 192.168.23.64/26 subnet from accessing the 192.168.23.128/26 subnet via FTP. All other hosts should be allowed to access. What commands should be entered on the router to accomplish this task?

A. Router(config)#access-list 101 deny tcp 192.168.23.64 0.0.0.63

192.168.23.128 0.0.063 eq ftp

Router(config)#access-list 101 permit ip any any

Router(config)#interface fa0/0

Router(config-if)#ip access-group 101 in

B. Router(config)#access-list 101 deny tcp 192.168.23.64 0.0.0255

192.168.23.128 0.0.0.255 eq ftp

Router(config)#access-list 101 permit ip any any

Router(config)#interface fa0/0

Router(config-if)#ip access-group 101 in

C. Router(config)#access-list 101 deny tcp 192.168.23.64 0.0.063

192.168.23.128 0.0.0.63 eq ftp

Router(config)#access-list 101 permit ip any any

Router(config)#interface fa0/0

Router(config-if)#access-list 101 out

D. Router(config)#access-list 101 deny tcp 192.168.23.64 0.0.0.255

192.168.23.128 0.0.0.255 eq ftp

Router(config)#access-list 101 permit ip any any

Router(config)#interface fa0/1

Router(config-if)#ip access-group 101 in

E. Router(config)#access-list 101 deny tcp 192.168.23.128 0.0.0.63

192.168.23.64 0.0.0.63 eq ftp

Router(config)#access-list 101 permit ip any any

Router(config)#interface fa0/1

Router(config-if)#ip access-group 101 in

F. Router(config)#access-list 101 deny tcp 192.168.23.128 0.0.0.255

192.168.23.128 0.0.0.255 eq ftp

Router(config)#access-list 101 permit ip any any

Router(config)#interface fa0/1 Router(config-if)#ip access-group 101 out

Answer: A

QUESTION 616

Exhibit:



Refer to the graphic. A host is connected to switch port Fa0/3 with a crossover cable. The host and switch have been fully configured for IP connectivity as shown. However, the port indicator on switch port Fa0/3 is not on, and the host can not communicate with any other hosts including those connected to VLAN 2 on the same switch. Based on the information given, what is the problem?

- A. Switch port Fa0/3 is not configured as a trunk port.
- B. The cable is the wrong type.
- C. The switch has been assigned an incorrect subnet mask.
- D. Switch port Fa0/3 has been blocked by STP.
- E. The switch and the hosts must be in the same subnet.

Answer: B

Explanation:

To connect two different devices, we use straight-through cables. In the scenario, a host is connected to a switch with a cross-over cable, so there will be no communication between them. Choice B is correct.

QUESTION 617

Which device enables a router serial interface to connect to the ISDN BRI?

A. NT2

B. NT1

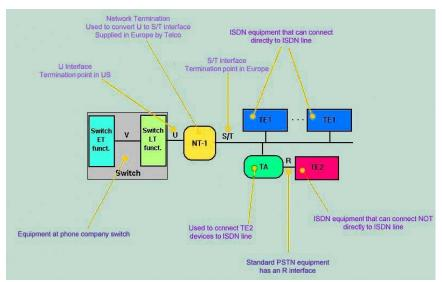
C. TE

D. TA

E. TE1

Answer: D

Explanation:



TA: Terminal Adaptor. This lets old, TE2 stuff talk to the ISDN network. It also adapts other kinds of equipment, like ethernet interfaces, to ISDN.

QUESTION 618

Exhibit:



Refer to the exhibit. A small office with twenty-five employees has one connection to the Internet through the CK1 router. What routing configurations are recommended on the CK1 and ISP routers?

- A. BGP on both the routers.
- B. RIP on both the routers.
- C. Default routes on both routers.
- D. BGP on the ISP router and a static route on CK1.
- E. A default route on CK1 and a static route on the ISP router.

Answer: E

OUESTION 619

In which of the following scenarios would the show cdp neighbors detail command be an appropriate troubleshooting tool?

A. Two switches are connected via a trunk. Both switches have been assigned an IP address, subnet mask, and default gateway. A ping is successful between the two switches. However, VLAN information is not passed from one switch to the other switch.

B. A router and a switch have been assigned an IP address, a subnet mask,

and a default gateway. They are directly connected, but a ping between the two devices fails.

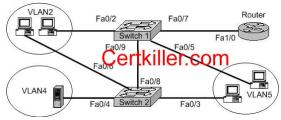
C. A router connects to another router through a serial interface. Both routers have been assigned an IP address, subnet mask, and default gateway. The routers are running RIP and the networks directly connected to the first router do not pass to the second router. However, a ping from one router to the serial interface of the directly connected neighboring router is successful.

D. A router connects to another router via a switch. Both routers and the switch have been assigned an IP address, subnet mask, and default gateway. Neither the routers nor the switch are able to ping one of the hosts that is directly to the switch.

Answer: B

QUESTION 620

Exhibit:



A network associate is trying to understand the operation of the Certkiller network by studying the graphic. All hosts are able to reach the enterprise server on VLAN4. The associate needs to determine which interfaces are functioning as a trunk ports. Which of the interfaces are trunks? (Choose two)

A. Switch1 - Fa0/2

B. Switch1 - Fa0/9

C. Switch2 - Fa0/3

D. Switch2 - Fa0/4

E. Switch2 - Fa0/6

F. Router - Fa1/0

Answer: B, F

QUESTION 621



Refer to the exhibit. The network administrator has configured the switches in the school network to use VTP. The switches are not sharing VLAN information. Which sequence of commands should be issued to correct this problem?

A. Offices(config)# vtp mode client

Labs(config)# vtp mode client

B. Offices(config)# vtp domain School

Labs(config)# vtp domain School

C. Offices(config)# vtp pruning

Labs(config)# vtp pruning

D. Offices(config)# vtp version 2

Labs(config)# vtp version 2

Answer: B

Explanation:

For switched to share vlan information, there VTP domain names must be same. In the Output shown, VTP domain name of LABS router is Labs and VTP domain name of Offices router is Offices. As the domain names are different, they are unable to communicate with each other. In order to correct this problem, we have change their names to a single common name.

QUESTION 622

Exhibit Workstation 1 Cerking Fa0/0 Fa0/1 172.16.161.150/24 Server1 172.16.162.163/24

Refer to the graphic. It has been decided that Workstation 1 should be denied access to Server1. Which of the following commands are required to prevent only Workstation 1 from accessing Server1 while allowing all other traffic to flow normally? (Choose two)

A. Router CK1 (config)# interface fa0/0

Router CK1 (config-if)# ip access-group 101 out

B. Router CK1 (config)# interface fa0/0

Router CK1 (config-if)# ip access-group 101 in

C. Router CK1 (config)# access-list 101 deny tcp ip host 182.16.161.150 host

172.16.162.163

Router CK1 (config)# access-list 101 permit ip any any

D. Router CK1 (config)# access-list 101 deny ip 172.16.161.150 0.0.0.255

172.16.162.163 0.0.0.0

Router CK1 (config)# access-list 101 permit ip any any

Answer: B, C

Explanation:

To block communication between Workstation A and Server 1, we have to configure Extended Access List.

To define an extended IP access list, use the extended version of the access-list command in global configuration mode. To remove the access lists, use the no form of this command.

access-list access-list-number [dynamic dynamic-name [timeout minutes]] {deny | permit} protocol source source-wildcard destination destination-wildcard

Source Address will be of the Workstation A i.e. 172.16.161.150 and destination address will be of the Server 1 i.e. 172.16.162.163.

Access list will be placed on the FA0/0 of Router CK1.

QUESTION 623

Exhibit:



000:6e10:1200

000:7e10:1200

Refer to the exhibit. All switches have the default STP configuration and all links are Fast Ethernet. Which port on which switch will Spanning Tree place in blocking mode?

- a. Switch CK1 Port Fa1/1
- b. Switch CK1 Port Fa1/2
- c. Switch CK2 Port Fa1/2
- d. Switch CK2 Port Fa1/1
- e. Switch CK3 Port Fa1/1
- f. Switch CK3 Port Fa1/2

Answer: F

Explanation: Switch CK3 --- Port FA 1/2

Switch CK1 will become the ROOT BRIDGE because it has the lowest MAC address.

Its both ports will become Designated ports so choice A and B are wrong.

Next Election will be of ROOT PORTS. Port FA1/1 of both the switches CK2 and CK3 will become ROOT ports because they have minimum path cost to reach the root bridge.

So, choices D and E are also wrong.

Next Election will be of Designated Ports on the segment connecting CK2 and CK3. CK2 has lower MAC address so, its port FA1/2 will become designated port and FA1/2 of CK3 will be placed in a BLOCKING state to avoid switching LOOPS.

QUESTION 624



Refer to the graphic. Two 2950 switches connect through ports Fa0/24 and a straight-through cable. Based on the output of the show cdp neighbor command from both switches and the information given, what can be concluded?

- a. Port Fa/24 on each switch must be configured in VLAN 1 in order for the switches to see neighbor information.
- b. Port Fa0/24 on each switch must be configured as a trunk port in order for neighbor information to be received.
- c. The switches are not cabled properly.
- d. An IP address needs to be assigned to both switches.
- e. VTP is incorrectly configured on switch CK1.

Answer: C

Explanation:

To connect 2 similar devices, we use cross-over cables. In the scenario, two switches are connected with a straight-through cable, so there will be no communication between the switches. Choice C is correct.

OUESTION 625

Exhibit

CK1#show cdp neighbor Capability Codes: R - Router, T - Trans Bridge, B - Source Route Bridge S - Switch, H - Host, I - IGMP, r - Repeater, P - Phone Device ID CLocal Intrace Holdtme, Canability Platform Port ID CK1# #show cdp neighbor Capability Codes: R - Router, T - Trans Bridge, B - Source Route Bridge S - Switch, H - Host, I - IGMP, r - Repeater, P - Phone Device ID Local Intrace Holdtme Capability Platform Port ID

CK2#

The network shown in the exhibit was designed to provide reliability through

redundancy. Both of the IDF switches, CK3, and CK4, are connected to both of the MDF switches, CK1 and CK2. Which configuration scenario will provide a loop-free switching environment?

- a. Spanning Tree Protocol should be running on all switches.
- b. Spanning Tree Protocol should be running on only the MDF switches CK1 and CK2 .
- c. Spanning Tree Protocol should be running on only the IDF switches CK3 and CK4 .
- d. Spanning Tree Protocol should be run only on the root bridge.
- e. Spanning Tree Protocol is not needed in this network.

Answer: A

Explanation:

Spanning-Tree Protocol (STP) prevents loops from being formed when switches or bridges are interconnected via multiple paths. Spanning-Tree Protocol implements the 802.1D IEEE algorithm by exchanging BPDU messages with other switches to detect loops, and then removes the loop by shutting down selected bridge interfaces. This algorithm guarantees that there is one and only one active path between two network devices.

Reference:

http://www.cisco.com/en/US/tech/ CK3 89/ CK6 21/tsd_technology_support_protocol_home.html

QUESTION 626

Certkiller has five regional offices that are located in different cities. The IT staff is evaluating WAN technologies to interconnect the regional offices to corporate headquarters. Each of the regional offices should be connected to the corporate headquarters in a hub and spoke arrangement using a packet-switched technology. Which of the following WAN technologies will fulfill these requirements?

- A. Frame Relay
- B. ISDN
- C. T1 leased lines
- D. Wireless

Answer: A

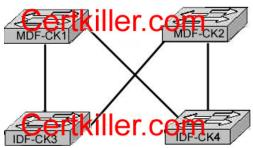
Explanation:

There are three packet switching technologies which can be used:

- 1. Frame Relay
- 2. X.25
- 3. ATM

So, choice A is right.

QUESTION 627



Refer to the exhibit. What is the purpose of the Spanning Tree Protocol that is operating in the exhibited switch topology?

- A. To elect a particular switch as backup designated switch.
- B. To have one active Layer 2 path through the switches network.
- C. To select the best path to a remote destination that is on a different network.
- D. To learn the MAC addresses of host attached to the switches network.
- E. To distribute VLAN configuration information throughout the switched network.

Answer: B

Explanation:

Switches are connected in a way to provide full-mesh topology. So, a redundant path is provided in the case of a link or switch failure.

QUESTION 628

The network 172.25.0.0 has been divided into eight equal subnets. Which of the following IP addresses can be assigned to hosts in the third subnet if the ip subnetzero command is configured on the router? (Choose three)

A. 172.25.78.243

B. 172.25.98.16

C. 172.25.72.0

D. 172.25.94.255

E. 172.25.96.17

F. 172.25.100.16

Answer: A, C, D

Explanation:

If we divide the address 172.25.0.0 in 8 subnets, the resulting subnets will be

- 1. 172.25.0.0
- 2. 172.25.32.0
- 3. 172.25.64.0 This is the third subnet
- 4. 172.25.96.0
- 5. 172.25.128.0
- 6. 172.25.160.0
- 7. 172.25.192.0
- 8. 172.25.224.0

Addresses that fall in the 3rd subnet will be from 172.25.64.0 ---- 172.25.95.255 Choices A, C and D lie in the following category.

QUESTION 629

A network administrator has configured access list 172 to prevent Telnet and ICMP traffic from reaching a server with the address if 192.168.13.26. Which command can the administrator issue to verify that the access list is working properly? (Choose three)

- A. Router# ping 192.168.13.26
- B. Router# debug access-list 172
- C. Router# show open ports 192.168.13.26
- D. Router# show access-list
- E. Router# show ip interface

Answer: A, D, E

Explanation:

To display the contents of current access lists, use the show access-lists command in privileged EXEC mode.

show access-lists [access-list-number | access-list-name]

Syntax Description

access-list (Optional) Number of the access list to display. The system displays

number all access lists by default.

access-list (Optional) Name of the IP access list to display.

name

The following is sample output from the show ip interface command:

Router# show ip interface

Ethernet0 is up, line protocol is up

Internet address is 192.195.78.24, subnet mask is 255.255.255.240

Broadcast address is 255.255.255.255

Address determined by non-volatile memory

MTU is 1500 bytes

Helper address is not set

Secondary address 131.192.115.2, subnet mask 255.255.255.0

Directed broadcast forwarding is enabled

Multicast groups joined: 224.0.0.1 224.0.0.2

Outgoing access list is not set

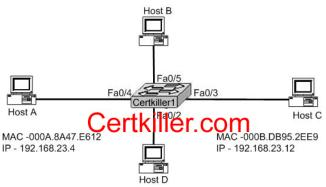
Inbound access list is not set

---output omitted---

Ping command is used to verify connectivity.

So choices A,D and E will be used to verify that the access-list is working correctly or not.

QUESTION 630



Refer to the exhibit. Certkiller 1 has just been restarted and has passed the POST routine. When Host A begins communicating with Host C, what will the switch do?

- A. Certkiller 1 will add 192.168.23.4 to the CAM table.
- B. Certkiller 1 will add 192.168.23.12 to the CAM table.
- C. Certkiller 1 will add 000A.8A47.E612 to the CAM table.
- D. Certkiller 1 will add 000B.DB95.2EE9 to the CAM table.

Answer: C

Explanation:

When the power of a switch is turned on, its MAC address table is empty. Switch starts building its CAM table on the base of source MAC addresses. When host A will start communication with host C, switch will enter the source MAC of Host A in its switching table and will flood the message.



Refer to the graphic. Which of the following commands would create the output shown at the bottom of the graphic?

- A. Router# show ip eigrp topology
- B. Router# show ip route
- C. Router# show ip eigrp neighbors

D. Router# show ip ospf route

E. Router# show ip ospf database

Answer: A

Explanation:

show ip eigrp topology

To display entries in the Enhanced IGRP (EIGRP) topology table, use the show ip eigrp topology command in EXEC mode.

show ip eigrp topology [as-number | [[ip-address] mask]] [active | all-links | pending | summary | zerosuccessors]

Syntax Description

as-number (Optional) Autonomous system number.

ip-address (Optional) IP address. When specified with a mask, a detailed

description of the entry is provided.

mask (Optional) Subnet mask.

active (Optional) Displays only active entries in the EIGRP topology table.

all-links (Optional) Displays all entries in the EIGRP topology table.

pending (Optional) Displays all entries in the EIGRP topology table that are

waiting for an update from a neighbor or are waiting to reply to a

neighbor.

summary (Optional) Displays a summary of the EIGRP topology table. (Optional) Displays available routes in the EIGRP topology table.

successors Example

The following is sample output from the show ip eigrp topology command:

Router# show ip eigrp topology

IP-EIGRP Topology Table for process 77

Codes: P - Passive, A - Active, U - Update, Q - Query, R - Reply,

r - Reply status

P 172.16.90.0 255.255.255.0, 2 successors, FD is 0

via 172.16.80.28 (46251776/46226176), Ethernet0

via 172.16.81.28 (46251776/46226176), Ethernet1

via 172.16.80.31 (46277376/46251776), Serial0

P 172.16.81.0 255.255.255.0, 1 successors, FD is 307200

via Connected, Ethernet1

via 172.16.81.28 (307200/281600), Ethernet1

via 172.16.80.28 (307200/281600), Ethernet0

via 172.16.80.31 (332800/307200), Serial0

Table 33 describes the significant fields shown in the display.

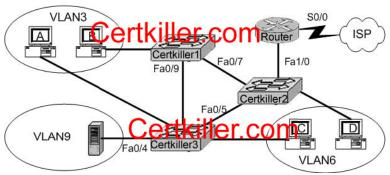
Table 33 show ip eigrp topology Field Descriptions				
Field	Description			
Codes	State of this topology table entry. Passive and Active refer to the EIGRP state with respect to this destination; Update, Query, and Reply refer to the type of packet that is being sent.			

P - Passive	To EIGRP computations are being performed or this destination.		
A - Active	IGRP computations are being performed for is destination.		
U - Update	dicates that an update packet was sent to this estination.		
Q - Query	dicates that a query packet was sent to this estination.		
R - Reply	dicates that a reply packet was sent to this estination.		
r - Reply status	ag that is set after the software has sent a nery and is waiting for a reply.		
172.16.90.0	estination IP netwo	ork number.	
255.255.255.0	Destination subn	et mask.	
successors	Number of successors. This number corresponds to the number of next hops in the IP routing table. If "successors" is capitalized, then the route or next hop is in a transition state.		
FD	best metric to rea metric that was k active. This value condition check. the router (the methan the feasible condition is metal successor. Once has a feasible sucquery for that des		
replies	(have not been redestination. This	es that are still outstanding eccived) with respect to this information appears only tion is in Active state.	
state	It can be the num	te that this destination is in. ther 0, 1, 2, or 3. This tears only when the the Active state.	
via	IP address of the peer that told the software about this destination. The first N of these entries, where <i>n</i> is the number of successors, are the current successors. The remaining entries on the list are feasible successors.		
(46251776/4622617	represents the co second number is peer advertised.	is the EIGRP metric that st to the destination. The s the EIGRP metric that this	
Ethernet0	learned.	hich this information was	
Serial0	Interface from will learned.	hich this information was	

Reference:

 $http://www.cisco.com/en/US/products/sw/iosswrel/ps1828/products_command_reference_chapter09186a00800ca5a9.html\#wp1021269$

QUESTION 632



A technician is investigating a problem with the exhibited network. These symptoms have been observed:

- None of the user hosts can access the Internet.
- None of the user hosts can access the server in VLAN 9.
- Host A can ping Host B.
- Host A CANNOT ping Host C or Host D.
- Host C can ping Host D.

What could cause these symptoms?

- A. Interface S0/0 on the router is down.
- B. Interface Fa1/0 on the router is down.
- C. Interface Fa0/5 on Certkiller 3 is down.
- D. Certkiller 1 is turned off.
- E. Certkiller 3 is turned off.

Answer: B

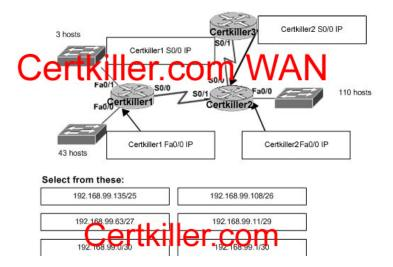
Explanation:

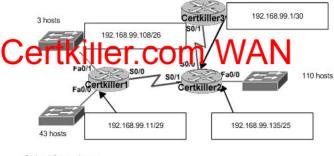
Choice B is correct because a Router is used for communication between different VLANs and it is stated that none of the hosts can access the server in VLAN 9 it means that there is no connection of the network with router so FA1/0 is down. Choice C is wrong because Host C can ping Host D so FA0/5 cannot be down. Choice D and E are wrong because Host A can Ping Host B it means that the switch Certkiller 1 and switch Certkiller 3 are both on.

QUESTION 633

Certkiller has three locations and has plans to redesign the network accordingly. The networking team received 192.168.199.0 to use as the addressing for entire network from the administrator. After subnetting the address, the team is ready to assign the address.

The administrator plans to configure ip subnet-zero and use RIP v2 as the routing protocol. As a member of the networking team, you must address the network and at the same time converse unused addresses for future growth.





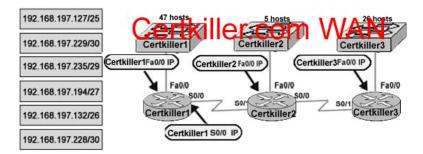
Select from these:

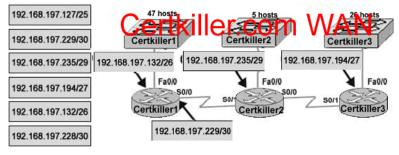


QUESTION 634

Certkiller has three locations and has plans to redesign the network accordingly. The networking team received 192.168.197.0 to use as the addressing for entire network from the administrator. After subnetting the address, the team is ready to assign the address.

The administrator plans to configure ip subnet-zero and use RIP v2 as the routing protocol. As a member of the networking team, you must address the network and at the same time converse unused addresses for future growth.

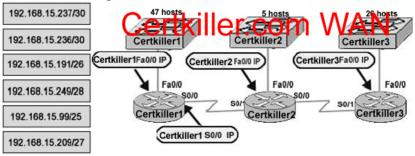


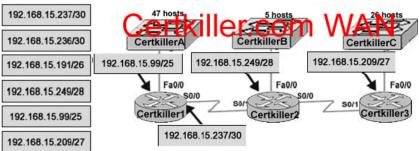


QUESTION 635

Certkiller has three locations and has plans to redesign the network accordingly. The networking team received 192.168.15.0 to use as the addressing for entire network from the administrator. After subnetting the address, the team is ready to assign the address.


The administrator plans to configure ip subnet-zero and use RIP v2 as the routing protocol. As a member of the networking team, you must address the network and at the same time converse unused addresses for future growth.





QUESTION 636

Exhibit:



Refer to the exhibit. Switches CK1 and CK2 have been configured with a trunked line that has been verified as working correctly. However, VTP is not propagating VLANs from one switch to the other. Based on the command output shown, what is the problem?

- A. The revision number is not the same on both switches.
- B. Only one switch can be in server mode.
- C. The VTP domain name is not correctly configured.
- D. VLANs have not been configured on the VTP server.
- E. The VTP pruning mode is not correctly configured.

Answer: C

QUESTION 637

Which of the following describe the process identifier that is used to run OSPF on a router? (Choose two)


- A. It is logically significant.
- B. It is globally significant.
- C. It is needed to identify a unique instance of an OSPF database.

- D. It is an optional parameter required only if multiple OSPF processes are running on the router.
- E. All routers in the same OSPF area must have the same process ID if they are to exchange routing information.

Answer: A, C

QUESTION 638

Exhibit:

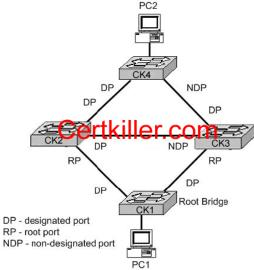


Refer to the network diagram and configuration shown in the graphic exhibit. The network at the SOS Company has just been configured for NAT a shown. Initial tests indicate that everything is functioning as intended. However, it is found that a numbered of hosts cannot access the Internet. What is the problem?

- A. The access list is not correct.
- B. There are not enough IP addresses available in the NAT address pool.
- C. The wrong interface has been configured with the ip nat inside command.
- D. The IP address of the Fa0/0 interface is not usable.
- E. The S0/1 interface of the ISP router is in the wrong subnet.

Answer: B

OUESTION 639



Refer to the exhibit. Based on the Spanning Tree Protocol port states shown, over which path will frames flow when set from PC1 to PC2?

A. CK1 - CK3 - CK4

B. CK1 - CK2 - CK4

C. CK1 - CK2 - CK3 - CK4

D. CK1 - CK3 - CK2 - CK4

Answer: B

QUESTION 640

Exhibit:



Refer to the exhibit. Which ports could safely be configured with PortPast? (Choose two)

A. Switch CK1 - port Fa1/2

B. Switch CK2 - port Fa1/2

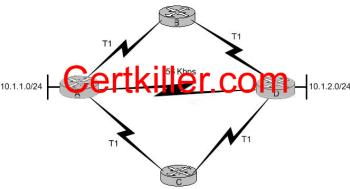
C. Switch CK1 - port Fa1/3

D. Switch CK2 - port Fa1/3

E. Switch CK1 - port Fa1/1

Answer: C, D

QUESTION 641



Refer to the exhibit. How will router A choose a path to the 10.1.2.0/24 network when different routing protocols are configured? (Choose three)

- A. If RIPv2 is the routing protocol, only the path AD will be installed in the routing table by defaults.
- B. If RIPv2 is the routing protocol, the equal cost paths ABD and ACD will be installed in the routing table by default.
- C. If EIGRP is the routing protocol, only path AD will be installed in the routing table by default.
- D. If EIGRP is the routing protocol, the equal cost paths ABD and ACD will be installed in the routing table by default.
- E. If EIGRP and OSPF are both running on the network, the EIGRP paths will be installed in the routing table.
- F. If EIGRP and OSPF are both running on the network, the OSPF paths will be installed in the routing table.

Answer: A, D, E

QUESTION 642

What does a router do if it has no EIGRP feasible successor route to a destination network and the successor route to that destination network is in active status?

- A. It routes all traffic that is addresses to the destination network to the interface indicates in the routing table.
- B. It sends a copy of its neighbor table to all adjacent routers.
- C. It sends a multicast query packet to all adjacent neighbors requesting available routing paths to the destination network.
- D. It broadcasts Hello packets to all routers in the network to re-establish neighbor adjacencies.

Answer: C

QUESTION 643

An administrator is configuring a Catalyst switch with VLAN information that must be automatically distributed to other Catalyst switches in the network. What conditions must be met in order for the VLANs configured on this switch to be automatically configured on the other switches? (Choose three)

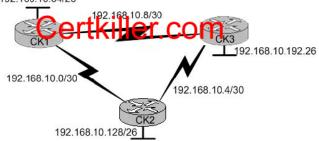
- A. The switch that will share its VLAN configuration must be in VTP server mode.
- B. The switches must be in the same VTP domain.
- C. The switch that will share the VLAN information must be configured as root bridge.
- D. The switches must be connected over VLAN trunks.
- E. The switches must be configured to use the same STP version.
- F. The switches must have VTP pruning activated.

Answer: A, B, D

QUESTION 644

Exhibit:

192.168.10.64/26



CK3 #show ip route

Gateway of last resort is not set

192.168.10.0/24 is variably subnetted, 6 subnets, 2 subnets, 2 masks

D 192.168.10/64/26 [90/2195456] via 192.168.10.9, 00:03:31, Serial0/0

D 192.168.10.0/30 [90/2681856] via 192.168.10.9, 00:03:31, Serial0/0

C 192.168.10.4/30 is directly connected, Serial 0/1

C 192.168.10.8/30 is directly connected, Serial 0/0

C 192.168.10.192/26 is directly connected, FastEthernet0/0

D 192.168.10.128/26 [90/2195456] via 192.168.10.5, 00:03:31, Serial 0/1

Refer to the exhibit. Certkiller uses EIGRP as the routing protocol. What path will packets take from a host on the 192.168.10.192/26 network to a host on the LAN attached to router CK1?

- A. The path of the packets will be CK3 to CK2 to CK1.
- B. The path of the packets will be CK3 to CK1 to CK2.
- C. The path of the packets will be both CK3 to CK2 to CK1 and CK3 and CK1.
- D. The path of the packets will be CK3 to CK1.

Answer: D